Operating System

Chapter 6. Concurrency: Deadlock and Starvation



Lynn Choi School of Electrical Engineering



Computer System Laboratory

Deadlock



Definition

A set of processes is deadlocked when each process in the set is blocked awaiting an event (or a resource) that can only be triggered (released) by another blocked process in the set

Examples

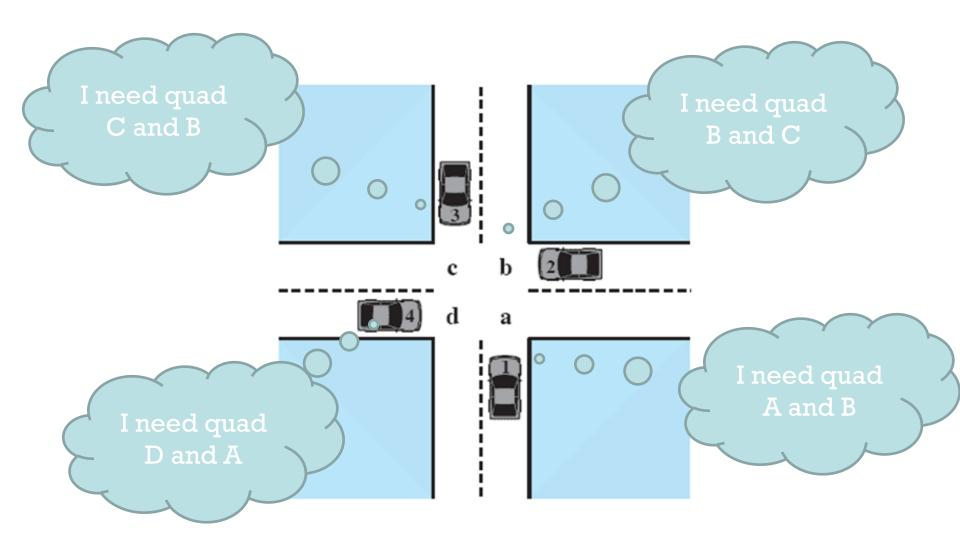
4 cars arrive at a four-way stop

Two general categories of resources

- Reusable resource
 - Can be safely used by only one process at a time and is not depleted by that use
 - Examples: processors, memory, I/O devices, files, databases and semaphores
- Consumable resource
 - Can be created (produced) and destroyed (consumed)
 - Examples: interrupts, signals, messages, data in I/O buffers

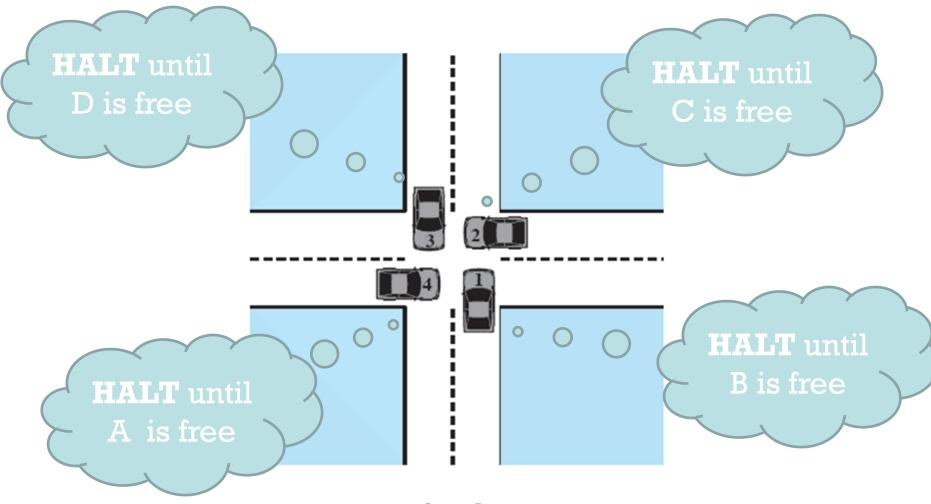


Potential Deadlock



Actual Deadlock





Reusable Resource Example



Process P

Process Q

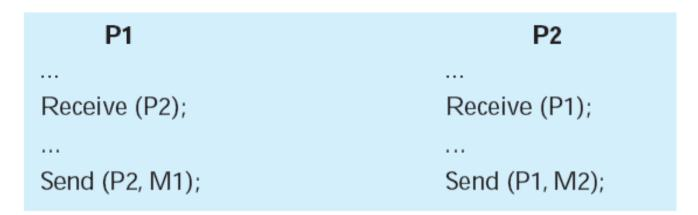
Step	Action	Step	Action
\mathbf{p}_0	Request (D)	\mathbf{q}_0	Request (T)
\mathbf{p}_1	Lock (D)	\mathbf{q}_1	Lock (T)
p ₂	Request (T)	q_2	Request (D)
p ₃	Lock (T)	q_3	Lock (D)
\mathbf{p}_4	Perform function	q_4	Perform function
\mathbf{p}_5	Unlock (D)	\mathbf{q}_5	Unlock (T)
p ₆	Unlock (T)	q_6	Unlock (D)

Figure 6.4 Example of Two Processes Competing for Reusable Resources

 $p_0p_1q_0q_1p_2q_2$ leads to a deadlock!

Consumable Resource Example

- Consider a pair of processes, in which each process attempts to receive a message from the other process and then send a message to the other process
- Deadlock occurs if the Receive is blocking

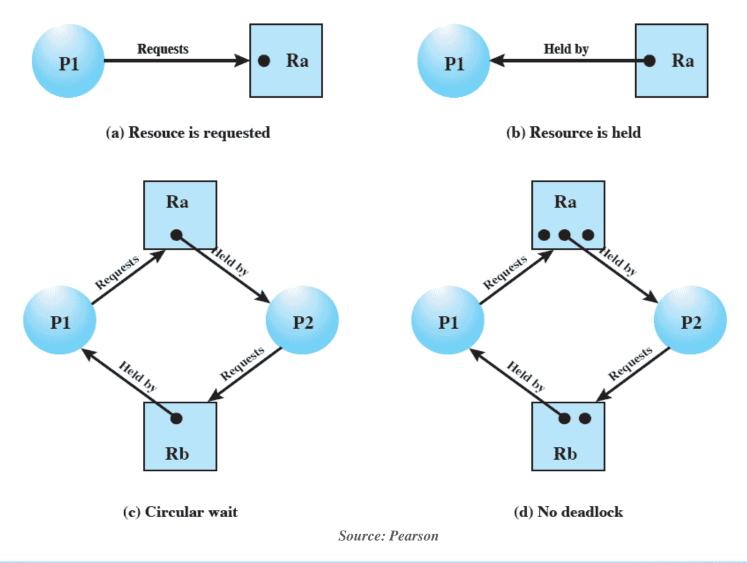


Deadlock Detection, Prevention, Avoidance

Approach	Resource Allocation Policy	Different Schemes	Major Advantages	Major Disadvantages
Prevention	Conservative; undercommits resources	Requesting all resources at once	 Works well for processes that perform a single burst of activity No preemption necessary 	 Inefficient Delays process initiation Future resource requirements must be known by processes
		Preemption	•Convenient when applied to resources whose state can be saved and restored easily	•Preempts more often than necessary
		Resource ordering	 Feasible to enforce via compile-time checks Needs no run-time computation since problem is solved in system design 	•Disallows incremental resource requests
Avoidance	Midway between that of detection and prevention	Manipulate to find at least one safe path	•No preemption necessary	 Future resource requirements must be known by OS Processes can be blocked for long periods
Detection	Very liberal; requested resources are granted where possible	Invoke periodically to test for deadlock		

Resource Allocation Graphs





Computer System Laboratory

Conditions for Deadlock



Mutual exclusion

Only one process may use a resource at a time

Hold and wait

A process may hold allocated resources while waiting for the other resources

No preemption

No resource can be forcibly removed from a process holding it

🗆 Circular wait

A closed chain of processes exists such that each process holds at least one resource needed by the next process in the chain

Circular Wait Example

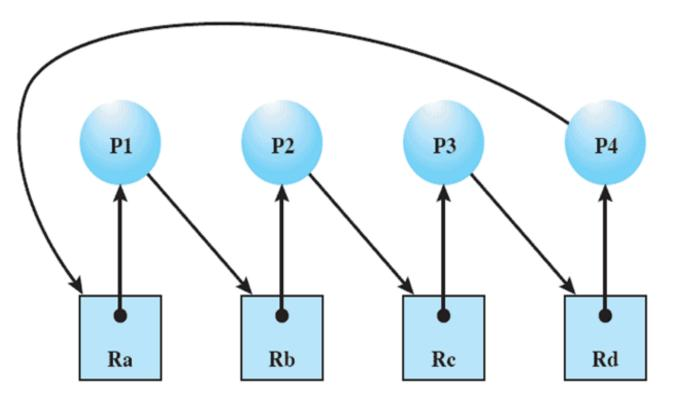


Figure 6.6 Resource Allocation Graph for Figure 6.1b

Three Approaches for Deadlocks

Deadlock prevention

Adopt a policy that eliminates one of the conditions 1 through 4

Deadlock avoidance

Make the appropriate choices dynamically based on the current state of resource allocation

Deadlock detection

Allow the deadlock to occur, attempt to detect the presence of deadlock, and recover if a deadlock is detected

Deadlock Prevention



Mutual exclusion

- We cannot prevent this first condition
 - If access to a resource requires mutual exclusion, then mutual exclusion must be supported by the system

Hold and wait

Require that a process request all of its required resources at once and block the process until all the requests can be granted simultaneously

No preemption

- If a process holding certain resources is denied a further request, that process must release its original resources and request them again
- Alternatively, if a process requests a resource that is currently held by another process, OS may preempt the second process

🗆 Circular wait

- Define a linear ordering of resource types
- If a process has been allocated resources of type R, than it may subsequently request only those resources of types following R in the ordering

Deadlock Avoidance



Deadlock avoidance

- A decision is made dynamically whether the current resource allocation request will, if granted, potentially lead to a deadlock
 - Requires knowledge of future resource requests

Two approaches

- Process initiation denial
 - Do not start a process if its demands may lead to a deadlock
- Resource allocation denial
 - Do not grant a resource request to a process if this allocation might lead to a deadlock

Advantages

- It is not necessary to preempt and rollback processes, as in deadlock detection
- It is less restrictive than deadlock prevention

Process Initiation Denial



- Consider a system of n processes and m different types of resources
- Let's define the following vectors and matrices:

Resource =
$$\mathbf{R} = (\mathbf{R}_1, \mathbf{R}_2, \dots, \mathbf{R}_m)$$
 Available = $\mathbf{V} = (\mathbf{V}_1, \mathbf{V}_2, \dots, \mathbf{V}_m)$

> Claim = C =
$$\begin{bmatrix} C_{11} & C_{12} & \dots & C_{1m} \\ C_{21} & C_{22} & \dots & C_{2m} \\ & \ddots & & & \ddots \\ C_{n1} & C_{n2} & \dots & C_{nm} \end{bmatrix}$$

> Allocation =
$$\mathbf{A} = \begin{bmatrix} A_{11} & A_{12} & \dots & A_{1m} \\ A_{21} & A_{22} & \dots & A_{2m} \\ & \ddots & & \ddots \\ A_{n1} & A_{n2} & \dots & A_{nm} \end{bmatrix}$$

Process Initiation Denial



The following relationship holds

- > $R_j = V_j + \sum_{i=1}^n A_{ij}$ for all j
 - All resources are either available or allocated.
- $\succ C_{ij} \leq R_j \text{ for all } i, j$
 - No process can claim more than total amount of resources
- $\blacktriangleright A_{ij} \leq C_{ij} \text{ for all } i, j$
 - No process is allocated more resources than it originally claimed

D Policy: start a new process P_{n+1} only if

$$\triangleright R_j \ge C_{(n+1)j} + \sum_{i=1}^n C_{ij} \text{ for all } j$$

 A process is only started if the maximum claim of all current processes plus those of the new process can be met

Resource Allocation Denial

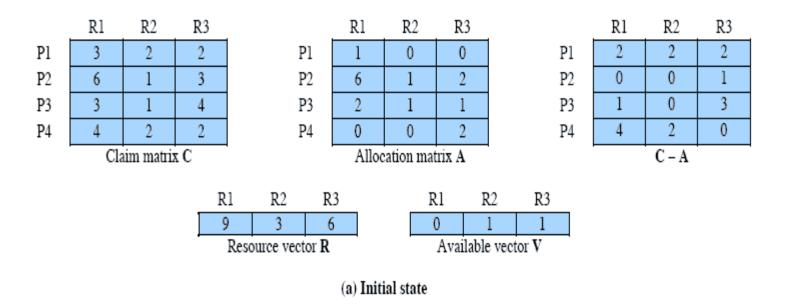


□ **Referred to as the** *banker's algorithm*

- > State of the system reflects the current allocation of resources to processes
- Safe state is one in which there is at least one sequence of resource allocations to processes that does not result in a deadlock
- <u>Unsafe state</u> is a state that is not safe

Determination of a Safe State

□ System state consists of 4 processes and 3 resources



Source: Pearson

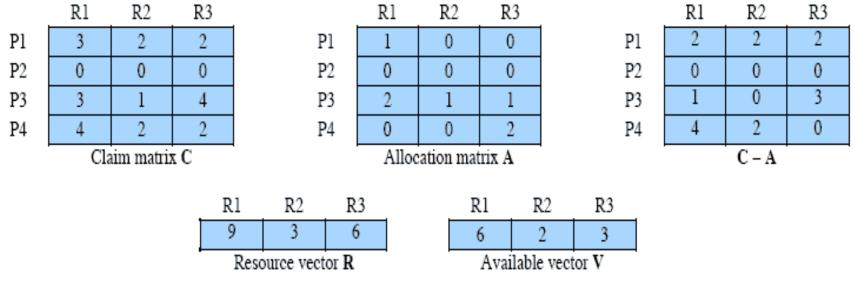
Is this a safe state?

- Can any of 4 processes run to completion?
 - P2 can run to completion!



P2 Runs to Completion

□ After P2 completes, P2 releases its resources

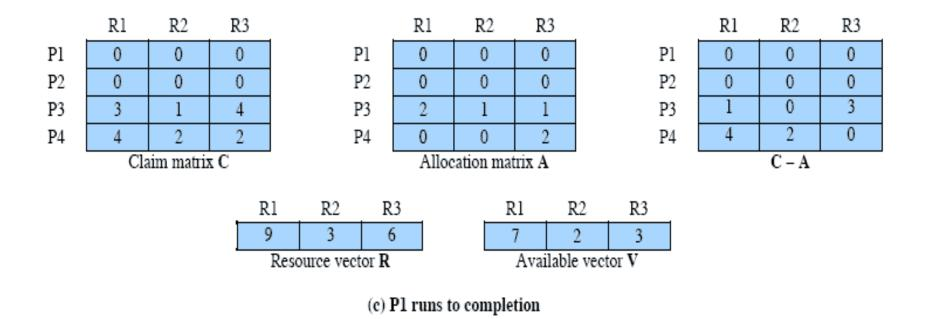


(b) P2 runs to completion

Source: Pearson

Then, we can run any of P1, P3, or P4
 Assume we select P1

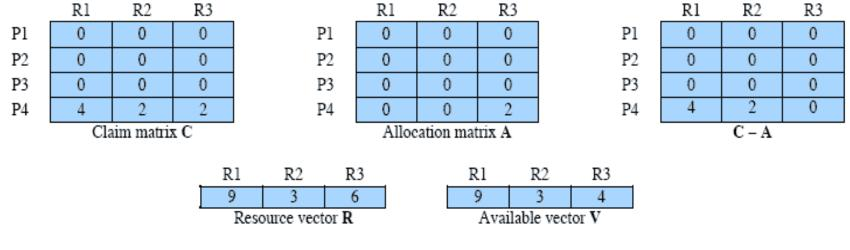
Pl Runs to Completion



Source: Pearson

nill unit

P3 Runs to Completion



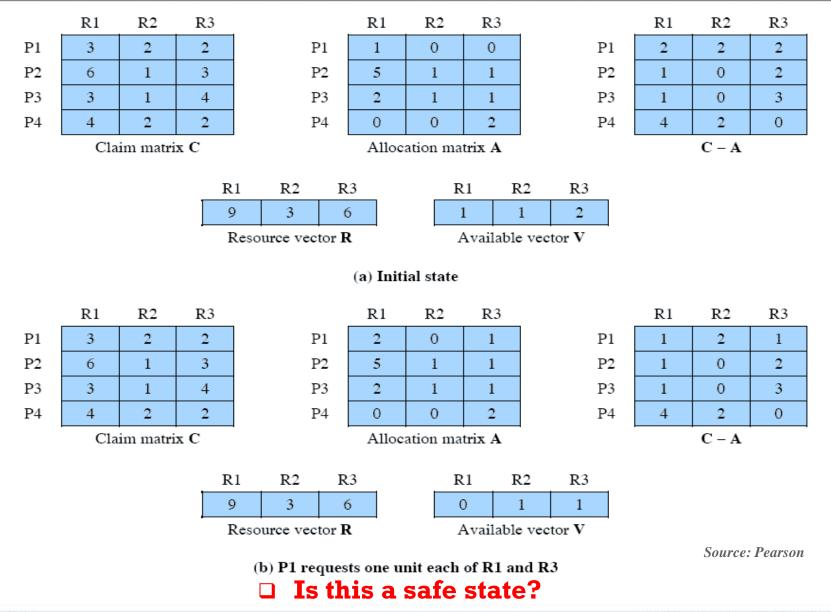
(d) P3 runs to completion

Source: Pearson

IIII I

Determination of an Unsafe State







Deadlock Avoidance Logic

```
struct state {
    int resource[m];
    int available[m];
    int claim[n][m];
    int alloc[n][m];
}
```

(a) global data structures

(b) resource alloc algorithm

Deadlock Avoidance Logic



(c) test for safety algorithm (banker's algorithm)

Figure 6.9 Deadlock Avoidance Logic

Deadlock Detection



Deadlock prevention is very conservative

Limit access to resources by imposing restrictions on processes

Deadlock detection does the opposite

Resource requests are granted whenever possible

A check for deadlock can be made as frequently as each resource request, or less frequently depending on how likely it is for a deadlock to occur



□ Instead of Claim (C), a Request (Q) matrix is defined

- Q_{ij} represents the amount of resources of type j requested by process i
- Initially, all processes are unmarked (deadlocked)
- The algorithm proceeds by marking processes that are not deadlocked.
- Then, the following steps are performed
 - 1. Mark each process that has a row in the Allocation matrix of all zeros
 - **2.** Initialize a temporary vector \mathbf{W} to equal the Available vector
 - **3**. Find an index **i** such that process is currently unmarked and the **i**th row of Q is less than or equal to **W**. If no such row is found, terminate the algorithm
 - **4**. If such a row is found, mark process **i** and add the corresponding row of the allocation matrix to **W**. Return to step 3

A deadlock exists if and only if there are unmarked processes at the end of the algorithm

Deadlock Detection Algorithm

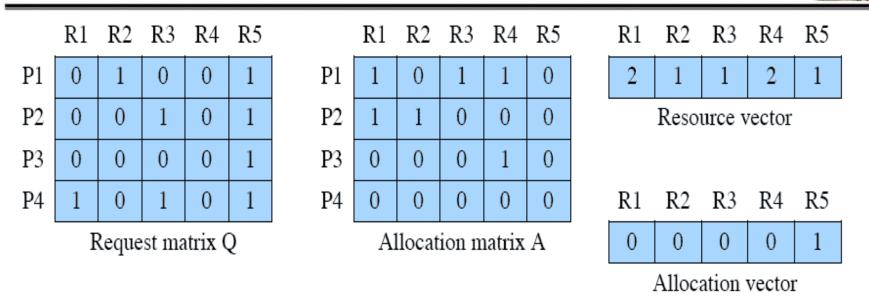


Figure 6.10 Example for Deadlock Detection

Source: Pearson

Mark P4 because P4 has no allocated resources

➤ Set W = (0 0 0 0 1)

> The request of P3 is less than or equal to W, so mark P3 and set

 $- \mathbf{W} = \mathbf{W} + (0 \ 0 \ 0 \ 1 \ 0) = (0 \ 0 \ 0 \ 1 \ 1)$

No other unmarked process has a row in Q that is less than or equal to W. Therefore, terminate the algorithm.

Deadlock Recovery



Recovery options in order of increasing sophistication

- Abort all deadlocked processes.
 - The most common solution adopted by OS
- Backup each deadlocked process to a previous checkpoint and restart
 - Require rollback and restart mechanism
- Successively abort deadlocked process until deadlock no longer exists
 - The detection algorithm must be re-invoked
- Successively preempt resources until deadlock no longer exists
 - A process that has a resource preempted must be rolled back to a prior point before its acquisition of the resource

Dining Philosophers Problem

No two philosophers can use the same fork at the same time

Mutual exclusion

No philosopher must starve to death

Avoid starvation and deadlock

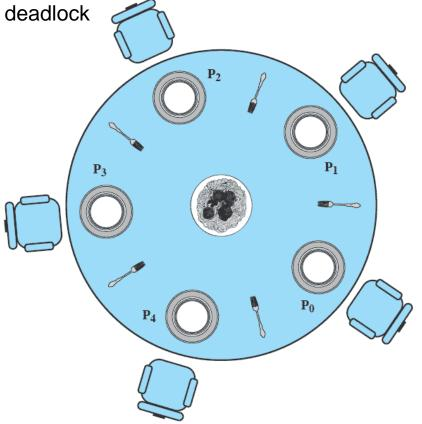
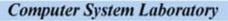


Figure 6.11 Dining Arrangement for Philosophers





Solution using Monitor

```
monitor dining controller;
                                              /* condition variable for synchronization */
                    cond ForkReady[5];
                                                    /* availability status of each fork */
                    boolean fork[5] = {true};
                    void get forks(int pid)
                                                   /* pid is the philosopher id number */
                       int left = pid;
                       int right = (++pid) % 5;
                       /*grant the left fork*/
                       if (!fork(left)
                          cwait(ForkReady[left]);
                                                        /* gueue on condition variable */
                       fork(left) = false;
                       /*grant the right fork*/
                       if (!fork(right)
                                                         /* queue on condition variable */
                          cwait(ForkReady(right);
                       fork(right) = false:
                    void release forks(int pid)
                       int left = pid;
                       int right = (++pid) % 5;
                       /*release the left fork*/
                                                      /*no one is waiting for this fork */
                       if (empty(ForkReady[left])
                          fork(left) = true;
                                                /* awaken a process waiting on this fork */
                       else
                          csignal(ForkReady[left]);
                       /*release the right fork*/
                       if (empty(ForkReady[right])
                                                      /*no one is waiting for this fork */
                          fork(right) = true;
                                               /* awaken a process waiting on this fork */
                       else
                          csignal(ForkReady[right]);
                    void philosopher[k=0 to 4]
                                                           /* the five philosopher clients */
                       while (true) {
                          <think>;
                                                 /* client requests two forks via monitor */
                          get forks(k);
                          <eat spaghetti>;
                                                 /* client releases forks via the monitor */
                          release forks(k);
Source: Pearson
```

Figure 6.14 A Solution to the Dining Philosophers Problem Using a Monitor

髙麓大學校

Computer System Laboratory

UNIX Concurrency Mechanisms



UNIX provides a variety of mechanisms for interprocess communication and synchronization including:

- Pipes
 - First-in-first-out queue, written by one process and read by another
 - Implemented by a circular buffer, allowing two processes to communicate on the producer-consumer model
 - Example: ls | more, ps | sort, etc.

Messages

- UNIX provides *msgsnd* and *msgrcv* system calls for processes to engage in message passing
- A message is a block of bytes
- Each process is associated a *message queue*, which functions like a mailbox

UNIX Concurrency Mechanisms



Shared memory

- Common block of virtual memory shared by multiple processes
- Fastest form of interprocess communication
- Mutual exclusion is provided for each location in shared-memory
- A process may have read-only or read-write permission for a memory location

Semaphores

- Generalization of the semWait and semSignal primitives defined in Chapter 5
- Increment and decrement operations can be greater than 1
 - Thus, a single semaphore operation may involve incrementing/decrementing a semaphore and waking up/suspending processes.
 - Provide considerable flexibility in process synchronization

UNIX Concurrency Mechanisms



Signals

- A software mechanism that informs a process of the occurrence of asynchronous events (similar to a hardware interrupt)
- Sending a signal
 - Kernel *sends* (delivers) a signal to a *destination process* by updating some state in the context of the destination process.
 - Kernel sends a signal for one of the following reasons:
 - Kernel has detected a system event such as divide-by-zero (SIGFPE) or the termination of a child process (SIGCHLD)
 - Another process has invoked the kill system call to explicitly request the kernel to send a signal to the destination process.
- Receiving a signal
 - A destination process *receives* a signal when it is forced by the kernel to react in some way to the delivery of the signal.
 - Two possible ways to react:
 - Default action (ignore, terminate the process, terminate & dump)
 - *Catch* the signal by executing a user-level function called a signal handler.
 - Akin to a hardware exception handler being called in response to an asynchronous interrupt.

UNIX Signals



Value	Name	Description
01	SIGHUP	Hang up; sent to process when kernel assumes that the user of that process is doing no useful work
02	SIGINT	Interrupt
03	SIGQUIT	Quit; sent by user to induce halting of process and production of core dump
04	SIGILL	Illegal instruction
05	SIGTRAP	Trace trap; triggers the execution of code for process tracing
06	SIGIOT	IOT instruction
07	SIGEMT	EMT instruction
08	SIGFPE	Floating-point exception
09	SIGKILL	Kill; terminate process
10	SIGBUS	Bus error
11	SIGSEGV	Segmentation violation; process attempts to access location outside its virtual address space
12	SIGSYS	Bad argument to system call
13	SIGPIPE	Write on a pipe that has no readers attached to it
14	SIGALRM	Alarm clock; issued when a process wishes to receive a signal after a period of time
15	SIGTERM	Software termination
16	SIGUSR1	User-defined signal 1
17	SIGUSR2	User-defined signal 2
18	SIGCHLD	Death of a child
19	SIGPWR	Power failure

髙麓大學校

Computer System Laboratory





- **Exercise 6.5**
- **Exercise 6.6**
- **Exercise 6.13**

