**Operating System** 

## Chapter 5. Concurrency: Mutual Exclusion and Synchronization

### Lynn Choi School of Electrical Engineering



**Computer System Laboratory** 

### **Concurrency: Key Terminologies**



atomic operation	A function or action implemented as a sequence of one or more instructions that appears to be indivisible; that is, no other process can see an intermediate state or interrupt the operation. The sequence of instruction is guaranteed to execute as a group, or not execute at all, having no visible effect on system state. Atomicity guarantees isolation from concurrent processes.
critical section	A section of code within a process that requires access to shared resources and that must not be executed while another process is in a corresponding section of code.
deadlock	A situation in which two or more processes are unable to proceed because each is waiting for one of the others to do something.
livelock	A situation in which two or more processes continuously change their states in response to changes in the other process(es) without doing any useful work.
mutual exclusion	The requirement that when one process is in a critical section that accesses shared resources, no other process may be in a critical section that accesses any of those shared resources.
race condition	A situation in which multiple threads or processes read and write a shared data item and the final result depends on the relative timing of their execution.
starvation	A situation in which a runnable process is overlooked indefinitely by the scheduler; although it is able to proceed, it is never chosen.

### **Atomic Operation**



#### "*Atomic*" means

- Indivisible, uninterruptable
- Must be performed atomically, which means either "success" or "failure"
  - Success: successfully change the system state
  - Failure: no effect on the system state

#### Atomic operation

- A function or action implemented as a single instruction or as a sequence of instructions that appears to be indivisible
  - No other processes can see an intermediate state
- Can be implemented by hardware or by software
- HW-level atomic operations
  - Test-and-set, fetch-and-add, compare-and-swap, load-link/store-conditional
- SW-level solutions
  - Running a group of instructions in a *critical section*

#### □ Atomicity is generally enforced by *mutual exclusion*

To guarantee isolation from concurrent processes

## **Mutual Exclusion & Critical Section**

#### Image: Mutual exclusion

The problem of ensuring that only one process or thread must be in a critical section at the same time

### Critical section

A piece of code that has an access to a shared resource

## **HW Support for Mutual Exclusion**

#### Disable interrupt on an entry to a critical section

- The simplest approach
  - No context switching guarantees mutual exclusion
- Problem: only for a uniprocessor
  - Disabling interrupt does not affect other cores/processors
  - Other cores are free to run any code
    - Can enter a critical section for the same shared resource
    - Can execute the same code, disabling interrupts at different times for each core

## **HW Support for Mutual Exclusion**

#### Special machine instructions

- Test-and-set, fetch-and-add, compare-and-swap etc.
  - Access to a shared memory location is exclusive and atomic
  - Test-and-set is supported by most processor families
    - ✓ x86, IA64, SPARC, IBM z series, etc.
- These are atomic operations supported by the machine instructions
- Can be used to implement semaphores and other SW solutions
- Can also be used for multiprocessors
- Problem
  - Busy waiting
    - Other process or thread accessing the same memory location must wait and retry until the previous access is complete
  - Deadlock and starvation can also happen

## SW Schemes for Mutual Exclusion

#### Semaphores

- A process or thread must obtain a "semaphore" to enter the critical section and release it on the exit
- **Monitor**
- Image Message Passing

### Semaphore



#### Semaphore

- A variable that provides a simple abstraction for controlling access to a common resource in a programming environment
- > The value of the semaphore variable can be changed by only 2 operations
  - V operation (also known as "signal")
    - Increment the semaphore
  - P operation (also known as "wait")
    - Decrement the semaphore
  - The value of the semaphore S is usually the number of units of the resource that are currently available.

#### Type of semaphores

- Binary semaphore
  - Have a value of 0 or 1
    - 0 (locked, unavailable)
    - 1 (unlocked, unavailable)
- Counting semaphore
  - Can have an arbitrary resource count

### **Race Condition**

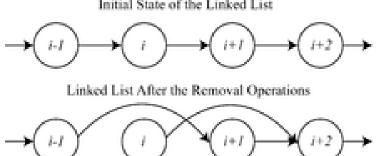


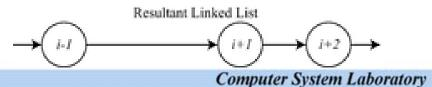
#### Race condition occurs

- When two or more processes/threads access shared data and they try to change it at the same time. Because thread/process scheduling algorithm can switch between threads, you don't know which thread will access the shared data first. In this situation, both threads are 'racing' to access/change the data.
- Operations upon shared data are *critical* sections that must be mutually exclusive in order to avoid harmful collision between processes or threads.
  - Regarded as a programming error
  - Difficult to locate this kind of programming errors as results are *nondeterministic* and *not reproducible* Initial State of the Linked List

#### Example

- Two processes attempt to remove two nodes simultaneously from a singlylinked list
  - Only one node is removed instead of two.



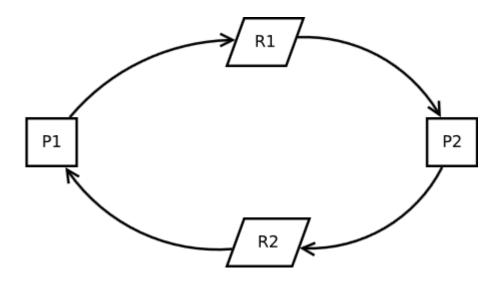


髙麗大學校



#### Deadlock

A situation where two or more competing processes are waiting for the other to release a resource



#### Starvation (Infinite Postponement)

A situation where the progress of a process is indefinitely postponed by the scheduler

#### 🗆 Livelock

A situation where two or more processes continuously change their states without making progress

髙麗大學校

### **Compare and Swap Instruction**



### "Compare and Swap" instruction

A compare is made between a memory value and a test value

```
int compare_and_swap (int *word, int testval, int
newval)
{
    int oldval;
    oldval = *word
    if (oldval == testval) *word = newval;
    return oldval;
}
> Some version of this instruction is available on nearly all processor
```

families (x86, IA64, SPARC, IBM z series, etc.)

Atomicity is guaranteed by HW

### **Critical Section using Compare and Swap**

```
/* program mutualexclusion */
const int n = /* number of processes */;
int bolt;
void P(int i)
 while (true) {
    while (compare and swap(&bolt, 0, 1) == 1)
        /* do nothing */;
    /* critical section */;
    bolt = 0;
    /* remainder */;
void main()
 bolt = 0;
 parbegin (P(1), P(2), ..., P(n));
```

(a) Compare and swap instruction

髙麗大學校

Source: Pearson

**Computer System Laboratory** 

### **Exchange Instruction**



#### □ "Exchange" instruction

> Exchange the content of a register with that of a memory location.

```
void exchange (int *register, int *memory)
{
    int temp;
    temp = *memory;
    *memory = *register;
    *register = temp;
}
```

x86 and IA-64 support XCHG instruction

### **Critical Section using Exchange**

```
THE REAL
```

```
/* program mutualexclusion */
int const n = /* number of processes**/;
int bolt;
void P(int i)
  int keyi = 1;
  while (true) {
      do exchange (&keyi, &bolt)
     while (keyi != 0);
     /* critical section */;
     bolt = 0;
     /* remainder */;
void main()
  bolt = 0;
  parbegin (P(1), P(2), ..., P(n));
```

#### (b) Exchange instruction

Source: Pearson

**Computer System Laboratory** 

```
髙麓大學校
```

### **Special Instructions: +/-**



#### Advantages

- Applicable to any number of processes on either a single processor or multiple processors sharing main memory
- Simple and easy to verify
- It can be used to support multiple critical sections; each critical section can be defined by its own variable

#### ] Disadvantages

- Busy-waiting
- Starvation is possible when a process leaves a critical section and more than one process is waiting
  - The selection of a waiting process is arbitrary
- Deadlock is possible
  - Process P1 executes compare and swap and enter its critical section
  - P1 is then interrupted and give control to P2 who has higher priority.
  - P2 will be denied access due to mutual exclusion and go to busy waiting loop.
  - P1 will never be dispatched since it has lower priority than P2.

### Semaphore



- A variable that has an integer value upon which only three operations are defined
  - 1) May be initialized to a nonnegative integer value
  - 2) The semWait (P) operation decrements the value
  - 3) The semSignal (V) operation increments the value

There is no way to inspect or manipulate semaphores other than these three operation



### **Semaphore Primitives**

```
struct semaphore {
     int count;
     queueType queue;
};
void semWait(semaphore s)
ł
     s.count--;
     if (s.count < 0) {
          /* place this process in s.queue */;
          /* block this process */;
void semSignal(semaphore s)
ł
     s.count++;
     if (s.count <= 0) {
          /* remove a process P from s.queue */;
          /* place process P on ready list */;
```

Figure 5.3 A Definition of Semaphore Primitives

### **Binary Semaphore Primitives**

```
struct binary semaphore {
     enum {zero, one} value;
     queueType queue;
};
void semWaitB(binary semaphore s)
{
     if (s.value == one)
          s.value = zero;
     else {
             /* place this process in s.queue */;
             /* block this process */;
     }
void semSignalB(semaphore s)
ł
     if (s.queue is empty())
          s.value = one;
     else {
             /* remove a process P from s.queue */;
             /* place process P on ready list */;
     }
```

Figure 5.4 A Definition of Binary Semaphore Primitives





# A queue is used to hold processes waiting on the semaphore

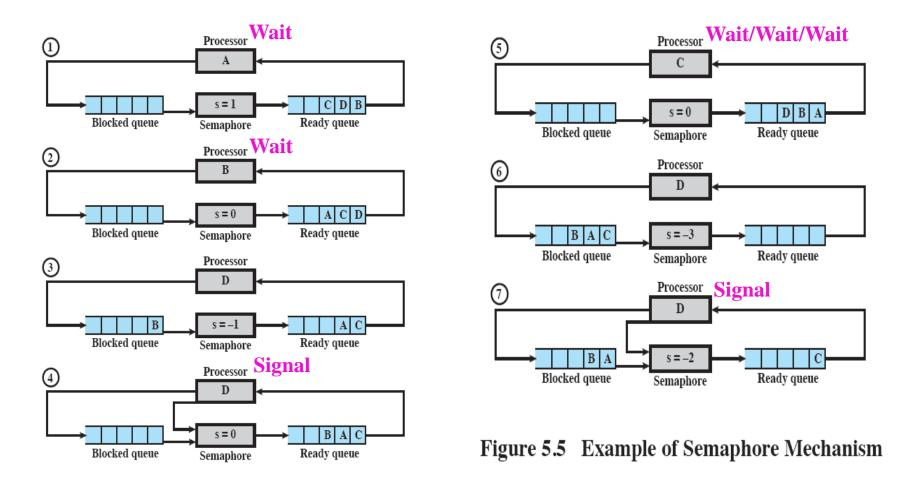
#### Strong semaphore

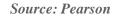
The process that has been blocked the longest is released from the queue first (FIFO)

#### Weak semaphore

> The order in which processes are removed from the queue is not specified

### **Example of Semaphore Mechanism**





髙麗大學校

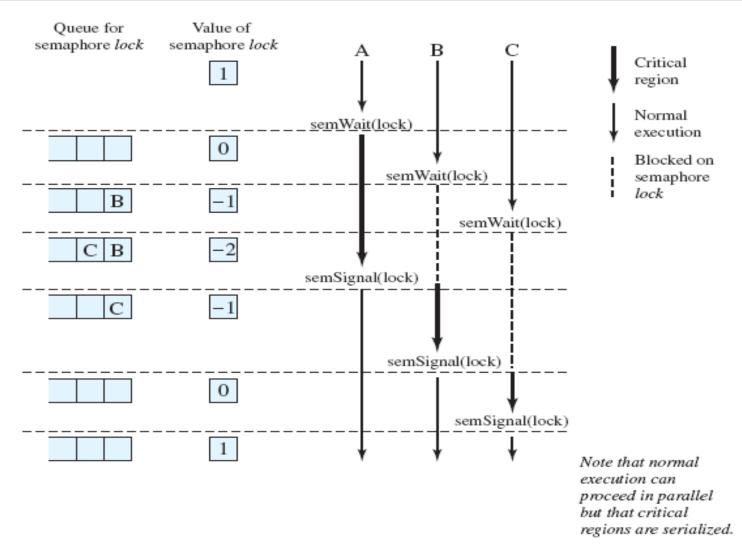
### **Mutual Exclusion**



```
/* program mutualexclusion */
const int n = /* number of processes */;
semaphore s = 1;
void P(int i)
    while (true) {
          semWait(s);
          /* critical section */;
          semSignal(s);
          /* remainder */;
     }
void main()
    parbegin (P(1), P(2), ..., P(n));
```

#### Figure 5.6 Mutual Exclusion Using Semaphores

### Shared Data Protected by a Semaphore



#### Figure 5.7 Processes Accessing Shared Data Protected by a Semaphore

Source: Pearson

**Computer System Laboratory** 

H

nHH

### **Producer/Consumer Problem**



#### General Situation

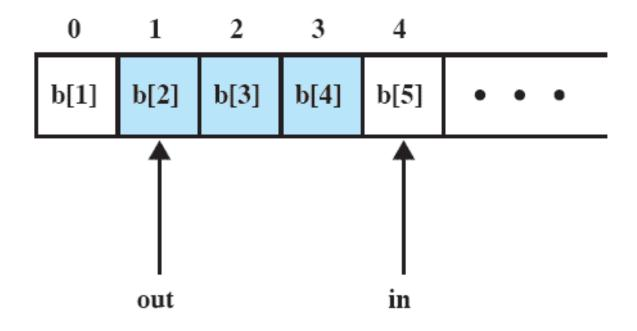
- One or more producers
  - Produce data item and insert it in a buffer
- One consumer
  - Delete it from the buffer and consume the data item
- Only one producer or consumer may access the buffer at any time

#### The problem

- Ensure that the producer can't add data into a full buffer
- Consumer can't remove data from an empty buffer

### **Buffer Structure**





Note: shaded area indicates portion of buffer that is occupied

#### Figure 5.8 Infinite Buffer for the Producer/Consumer Problem

### **Incorrect Solution**



```
/* program producerconsumer */
int n;
binary semaphore s = 1, delay = 0;
void producer()
     while (true) {
          produce();
          semWaitB(s);
          append();
          n++;
          if (n==1) semSignalB(delay);
          semSignalB(s);
     }
void consumer()
     semWaitB(delay);
     while (true) {
          semWaitB(s);
          take();
          n--;
          semSignalB(s);
          consume();
          if (n==0) semWaitB(delay);
     }
void main()
     n = 0;
     parbegin (producer, consumer);
```

Source: Pearson

高麗大学 了了。An Incorrect Solution to the Infinite-Buffer Producer/Consumer Problem Using Binary Semaphores or An Incorrect Solution to the Infinite-Buffer Producer/Consumer Problem Using Binary Semaphores or An Incorrect Solution to the Infinite-Buffer Producer/Consumer Problem Using Binary Semaphores or An Incorrect Solution to the Infinite-Buffer Producer/Consumer Problem Using Binary Semaphores or An Incorrect Solution to the Infinite-Buffer Producer/Consumer Problem Using Binary Semaphores or An Incorrect Solution to the Infinite-Buffer Producer/Consumer Problem Using Binary Semaphores or An Incorrect Solution to the Infinite-Buffer Producer/Consumer Problem Using Binary Semaphores or An Incorrect Solution to the Infinite-Buffer Producer/Consumer Problem Using Binary Semaphores or An Incorrect Solution to the Infinite-Buffer Producer/Consumer Problem Using Binary Semaphores or An Incorrect Solution to the Infinite-Buffer Producer/Consumer Problem Using Binary Semaphores or An Incorrect Solution to the Infinite-Buffer Producer/Consumer Problem Using Binary Semaphores or An Incorrect Solution to the Infinite-Buffer Producer/Consumer Problem Using Binary Semaphores or An Incorrect Solution to the Infinite-Buffer Producer/Consumer Problem Using Binary Semaphores or An Incorrect Solution to the Infinite-Buffer Producer/Consumer Problem Using Binary Semaphores or An Incorrect Solution to the Infinite-Buffer Producer/Consumer Problem Using Binary Semaphores or An Incorrect Solution to the Infinite-Buffer Producer/Consumer Problem Using Binary Semaphores or An Incorrect Solution to the Infinite-Buffer Producer/Consumer Problem Using Binary Semaphores or An Incorrect Solution to the Infinite-Buffer Producer/Consumer Problem Using Binary Semaphores or An Incorrect Solution to the Infinite-Buffer Producer/Consumer Problem Using Binary Semaphores or An Incorrect Solution to the Infinite-Buffer Producer (Infinite-Buffer Producer/Consumer Problem Problem Binary Semaphores or An Incorrect Solution to the Infinite-Buffer Prod

### **Possible Scenario**

	1	1	С.
1	111	H.	12
	im,	1	
Innum			
			-

Table 5.4	Possible Scenario	for the Program	of Figure 5.9

	Producer	Consumer	S	n	Delay
1			1	0	0
2	semWaitB(s)		0	0	0
3	n++		0	1	0
4	if (n==1) (semSignalB(delay))		0	1	1
5	semSignalB(s)		1	1	1
6		semWaitB(delay)	1	1	0
7		semWaitB(s)	0	1	0
8		n	0	0	0
9		semSignalB(s)	1	0	0
10	semWaitB(s)		0	0	0
11	n++		0	1	0
12	if (n==1) (semSignalB(delay))		0	1	1
13	semSignalB(s)		1	1	1
14		if (n==0) (semWaitB(delay))	1	1	1
15		semWaitB(s)	0	1	1
16		n	0	0	1
17		semSignalB(s)	1	0	1
18		if (n==0) (semWaitB(delay))	1	0	0
19		semWaitB(s)	0	0	0
20		n	0	-1	0
21		semiSignlaB(s)	1	-1	0

Source: Pearson

NOTE: White areas represent the critical section controlled by semaphore s.

### **Correct Solution**



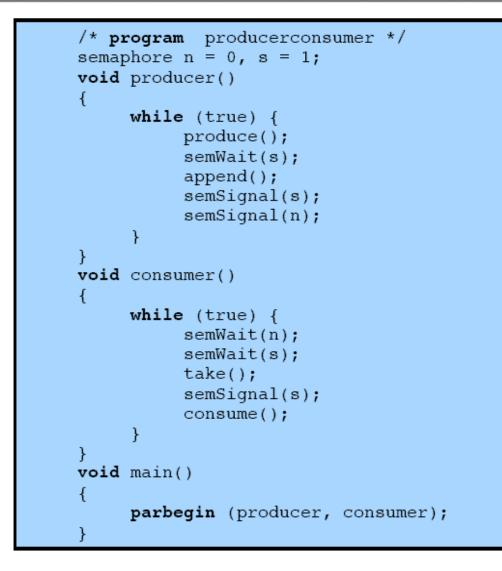


Figure 5.11 A Solution to the Infinite-Buffer Producer/Consumer Problem Using Semaphores

髙麓大學校

**Computer System Laboratory** 

### Scenario



	Producer	Consumer	S	n
1			1	0
2	Wait(s)		0	0
3	Signal(s)		1	0
4	Signal(n)		1	1
5		Wait(n)	1	0
6		Wait(s)	0	0
7		Signal(s)	1	0
8	Wait(s)		0	0
9	Signal(s)		1	0
10	Signal(n)		1	1
11		Wait(n)	1	0
12		Wait(s)	0	0
13		Signal(s)	1	0
14	Wait(s)		0	0
15	Signal(s)		1	0
16	Signal(n)		1	1
17		Wait(n)	1	0
18		Wait(s)	0	0
19		Signal(s)	1	0

### **Implementation of Semaphores**



```
semWait(s)
                                                             semWait(s)
€.
   while (compare and swap(s.flag, 0 , 1) == 1)
                                                                 inhibit interrupts;
       /* do nothing */;
                                                                 s.count--/
                                                                 if (s.count < 0) {
   s.count---
   if (s.count < 0) {
                                                                    /* place this process in s.queue*/;
       /* place this process in s.queue*/;
                                                                    /* block this process and allow interrupts */;
       /* blook this process (must also set s.flag to 0)
                                                                 ъ
*/ #
                                                                 else
                                                                   allow interrupts;
   s.flag = 0
                                                             semSignal(s)
sem8ignal(s)
                                                                 inhibit interrupts;
£
   while (compare and swap(s.flag, 0 , 1) == 1)
                                                                 s.count++;
        /* do nothing */;
                                                                 if (s.count <= 0) {
   s.count++:
                                                                    /* remove a process D from s.queue*/;
   if (s.count <= 0) {
                                                                    /* place process P on ready list */:
       /* remove a process D from s.queue */;
       /* place process P on ready list */;
                                                                 allow interrupts;
                                                             ł
   s.flag = 0
```

(a) Compare and Swap Instruction

(b) Interrupts

#### Figure 5.14 Two Possible Implementations of Semaphores





#### Image: Motivation

- Semaphore
  - It is not easy to produce a correct program using semaphores
  - semWait and semSignal operations may be scattered throughout a program and it is not easy to see the overall effect of these operations

#### **Monitor**

- Programming language construct that provides equivalent functionality to that of semaphores and is easier to control
- Implemented in a number of programming languages
  - Including Concurrent Pascal, Pascal-Plus, Modula-2, Modula-3, and Java
- Monitor consists of one or more procedures, an initialization code, and local data
  - Local data variables are accessible only by the monitor's procedures and not by any external procedure
  - Process enters the monitor by invoking one of its procedures
  - Only one process may be executing in the monitor at a time

### **Synchronization with Monitor**

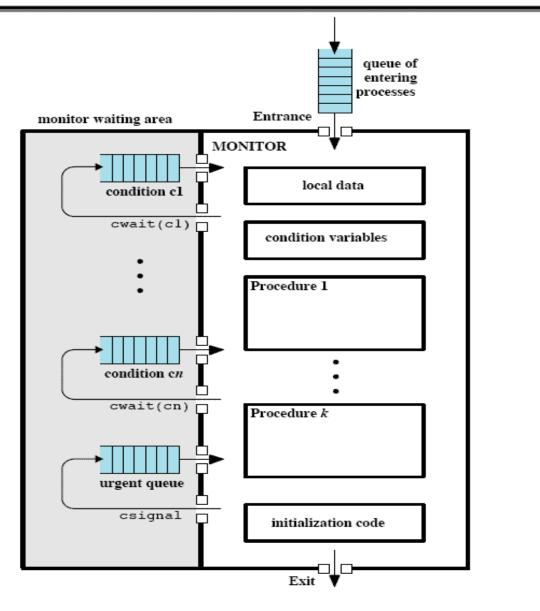


#### Condition variable

- Monitor supports synchronization by the use of condition variables that are contained within the monitor and accessible only within the monitor
- Condition variables are operated by two functions
  - cwait(c): suspend the execution of the calling process on condition c
  - csignal(c): resume the execution of a process blocked on the same condition
    - If there are so such processes, the signal is lost (do nothing)

### **Structure of a Monitor**





Source: Pearson

髙麓大學校

**Computer System Laboratory** 

### **Problem Solution Using a Monitor**

```
/* program producerconsumer */
                                                                               void producer()
monitor boundedbuffer;
                                                                                    char x;
                                                   /* space for N items */
char buffer [N];
                                                                                    while (true) {
                                                     /* buffer pointers */
int nextin, nextout;
                                                                                    produce(x);
                                            /* number of items in buffer */
int count;
                                                                                    append(x);
cond notfull, notempty; /* condition variables for synchronization */
void append (char x)
                                                                               void consumer()
                                                                                    char x;
                                     /* buffer is full; avoid overflow */
    if (count == N) cwait(notfull);
                                                                                    while (true) {
    buffer[nextin] = x;
                                                                                      take(x);
    nextin = (nextin + 1) % N;
                                                                                      consume(x);
    count++;
    /* one more item in buffer */
                                                                               void main()
                                          /* resume any waiting consumer */
    csignal(notempty);
                                                                                    parbegin (producer, consumer);
void take (char x)
    if (count == 0) cwait(notempty); /* buffer is empty; avoid underflow */
    x = buffer[nextout];
    nextout = (nextout + 1) % N;
                                             /* one fewer item in buffer */
    count--;
    csignal(notfull);
                                          /* resume any waiting producer */
                                                        /* monitor body */
    nextin = 0; nextout = 0; count = 0; /* buffer initially empty */
                                                                                     Source: Pearson
```

高麗大学体igure 5.16 A Solution to the Bounded-Buffer Producer/Consumer ProSetting and Antonny

### **Message Passing**



# When processes interact with one another, the following actions must be satisfied by the system

- Mutual exclusion
- Synchronization
- Communication

# Message passing is one approach to provide these functions and

 Works with shared memory and distributed memory multiprocessors, uniprocessors, and distributed systems

# The actual function is normally provided in the form of a pair of primitives

- send (destination, message)
  - A process sends information in the form of a *message* to another process designated by a *destination*
- receive (source, message)
  - A process receives information by executing the receive primitive, indicating the *source* and the *message Computer System Laboratory*

### **Synchronization**



## Communication of a message between two processes implies synchronization between the two

> The receiver cannot receive a message until it has been sent by another process

#### Both sender and receiver can be blocking or nonblocking

- When a send primitive is executed, there are two possibilities
  - Either the sending process is blocked until the message is received, or it is not
- > When a receive primitive is executed there arealso two possibilities
  - If a message has previously been sent the message is received and the execution continues
  - If there is no waiting message the process is blocked until a message arrives or the process continues to execute, abandoning the attempt to receive

## **Blocking/Nonblocking Send/Receive**

#### **Blocking send, blocking receive**

- Both sender and receiver are blocked until the message is delivered
- Sometimes referred to as a rendezvous
- Allows for tight synchronization between processes

#### □ Nonblocking send, blocking receive

- > Sender continues on but receiver is blocked until the requested message arrives
- The most useful combination
- It allows a process to send one or more messages to a variety of destinations as quickly as possible

#### Nonblocking send, nonblocking receive

Neither party is required to wait

### Addressing



#### Schemes for specifying processes in send and receive primitives fall into two categories

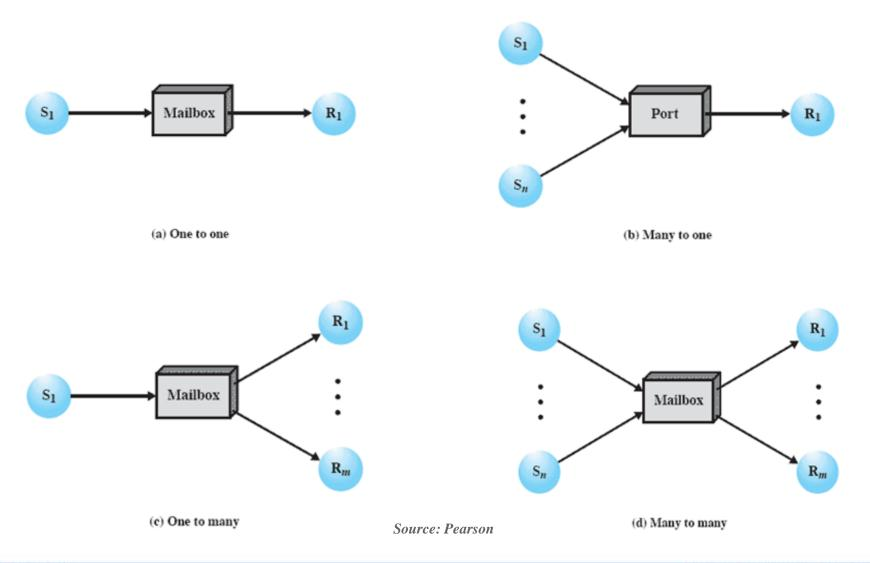
#### Direct addressing

- Send primitive includes a specific identifier of the destination process
- Receive primitive can be handled in one of two ways
  - Explicit addressing
    - Require that the process explicitly designate a sending process
    - Effective for cooperating concurrent processes
  - Implicit addressing
    - Source parameter of the receive primitive possesses a value returned when the receive operation has been performed

#### Indirect addressing

- Messages are sent to a shared data structure consisting of queues that can temporarily hold messages
- Queues are referred to as mailboxes
- One process sends a message to the mailbox and the other process picks up the message from the mailbox
- Allows for greater flexibility in the use of messages

### **Indirect Process Communication**

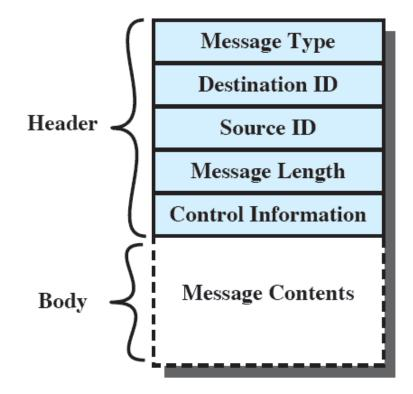


髙麗大學校


**Computer System Laboratory** 

### **General Message Format**





#### Figure 5.19 General Message Format



### **Mutual Exclusion**



```
/* program mutualexclusion */
const int n = /* number of processes */;
void P(int i)
{
   message msg;
   while (true) {
    receive (box, msg);
    /* critical section */;
     send (box, msg);
     /* remainder */;
void main()
{
   create mailbox (box);
   send (box, null);
   parbegin (P(1), P(2), . . ., P(n));
```

#### Figure 5.20 Mutual Exclusion Using Messages

### **Producer Consumer with Message**



```
const int
   capacity = /* buffering capacity */ ;
   null = /* empty message */ ;
int i;
void producer()
   message pmsq;
   while (true) {
     receive (mayproduce, pmsg);
     pmsg = produce();
     send (mayconsume, pmsg);
void consumer()
   message cmsq;
   while (true) {
     receive (mayconsume, cmsg);
     consume (cmsq);
     send (mayproduce, null);
void main()
   create mailbox (mayproduce);
   create mailbox (mayconsume);
   for (int i = 1; i <= capacity; i++) send (mayproduce, null);</pre>
   parbegin (producer, consumer);
```





- **Exercise 5.2**
- **Exercise 5.6**
- **Exercise 5.7**
- **Due by 10/12**